General information on studying in Freiburg

presented by

Tamara (Global Tutor)

Albert-Ludwigs-Universität Freiburg



Welcome Day for international students at the University of Freiburg

Outline



- Semester dates and lecture-free days
- Course selection and registration
- Exam registration
- Transcript of Records
- Reregistration and exmatriculation

Semester dates



Semester Beginning

Monday, April 19, 2021

Semester End

Saturday, July 24, 2021



Lecture-free days



Ascension ("Christi Himmelfahrt")

May 13, 2021

Pentecost break ("Pfingstpause")

May 24 – May 29, 2021

Corpus Christi ("Fronleichnam")

June 3, 2021

www.live-karikaturen.ch

Outline

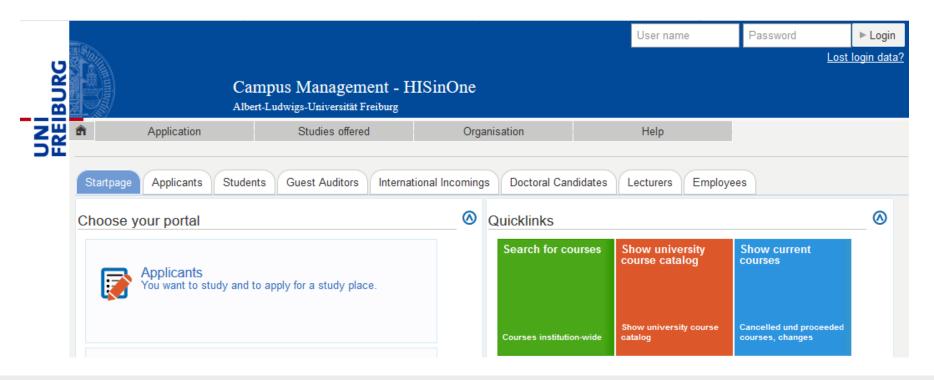


- Semester dates and lecture-free days
- Course selection and registration
- Exam registration
- Transcript of Records
- Reregistration and exmatriculation



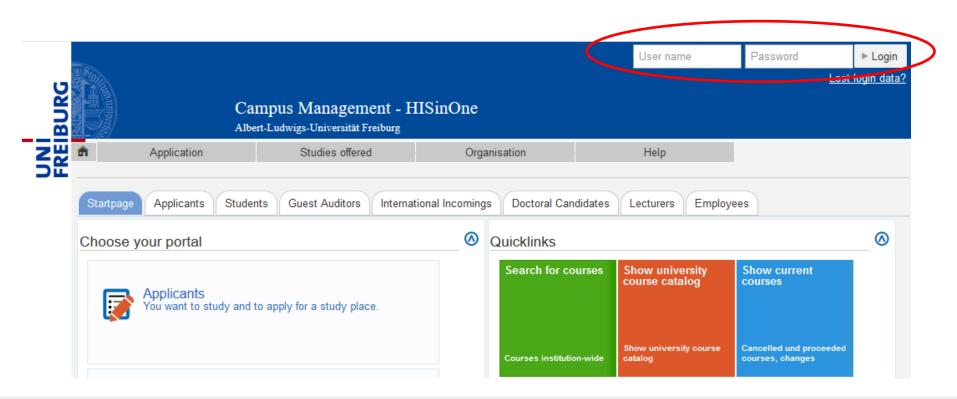
Courses can be searched and registered in Campus Management HISinOne

https://campus.uni-freiburg.de





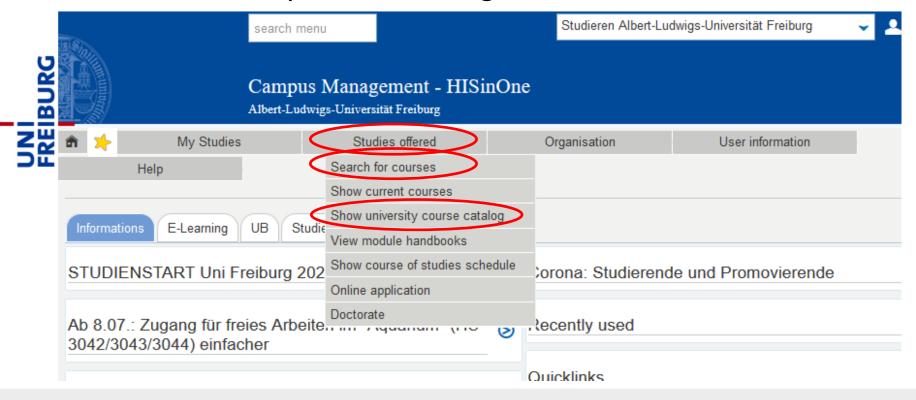
Login with userID (ab123), which was sent by the university's IT services after enrollment





two possibilities to search for courses

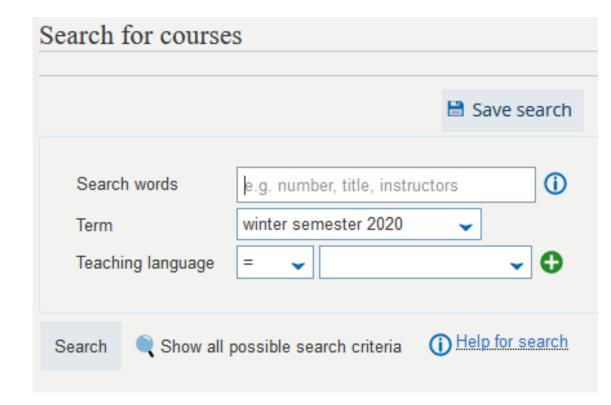
- Search for courses
- Show university course catalog





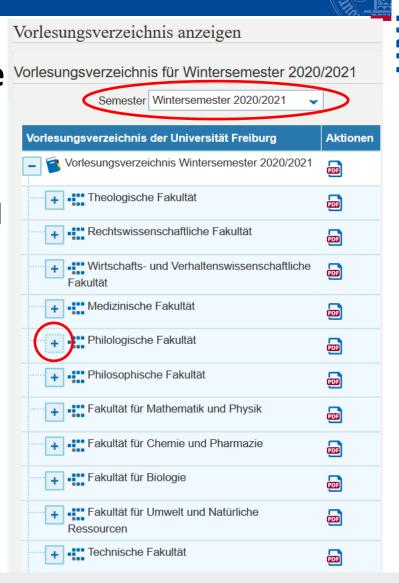
1. Search for courses

- Enter search word
- Select semester
- Select teaching language



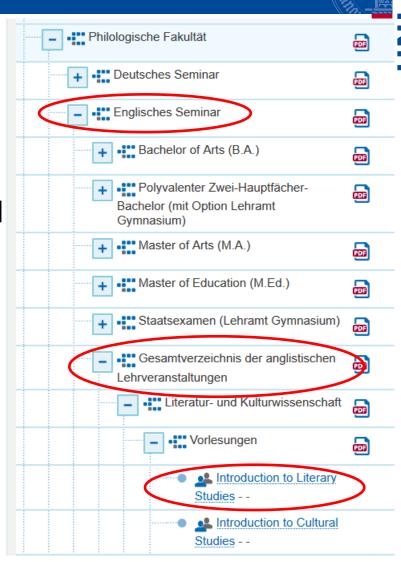
2. Show university course catalog

- Select semester
- Click on "+" to open selected level
- Select faculty



2. Vorlesungsverzeichnis anzeigen

- Select semester
- Click on "+" to open selected level
- Select faculty
- Select institute/department
- Select degree program or complete course catalog of department ("Gesamtverzeichnis")
- Click on course

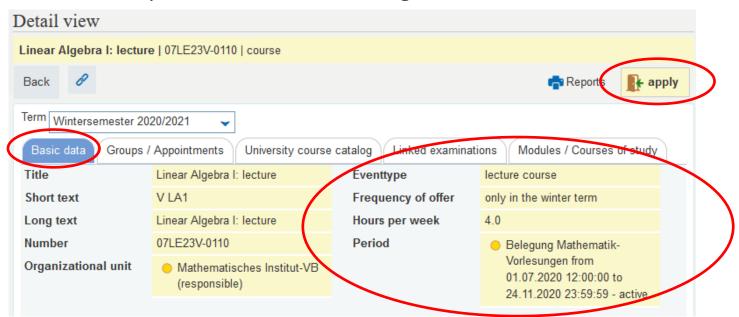




Course details

Tab Basic data:

- Information on hours per week, ECTS, etc.
- Period in which a registration is possible
- Contents, requirements and teaching methods of the course

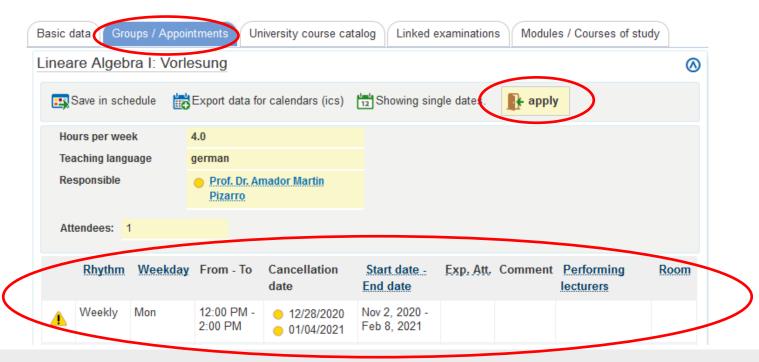




Course details

Tab Groups / Appointments:

- Information on weekday, time and room
- Sometimes there are different groups you can choose





Click on the door icon to apply for the course Papply



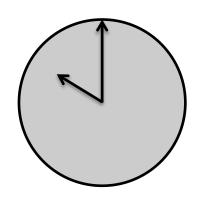
- There are different enrollment processes
 - Enrollment with instant admission
 - Enrollment with group preferences
 - Enrollment with course preferences
 - → Find more information on that in the HISinOne-Wiki

https://wiki.uni-

<u>freiburg.de/campusmanagement/doku.php?id=hisinone:</u> studieren:belegen en

Course start and end



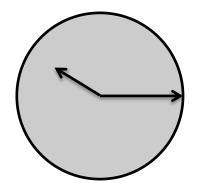




$$10:00 - 12:00$$
 s.t.

=

10:00 - 12:00



"c.t." = "cum tempore"

$$10:00 - 12:00$$
 c.t.

=

10:15 - 11:45

Outline



- Semester dates and lecture-free days
- Course selection and registration
- Exam registration
- Transcript of Records
- Reregistration and exmatriculation



There are two types of works

Prüfungsleistungen (PL) = examination



The score is relevant for the final score of the degree.

The exam must be registered.

Studienleistung (SL) = non-graded work



The score is not relevant for the final score of the degree.

The non-graded work must be registered as well.

For more details, please ask the academic advisors of the specific field of studies!



A course registration is not at the same time an exam registration.

Exams and non-graded works must be registered seperately!

When do I have to register for the exams?

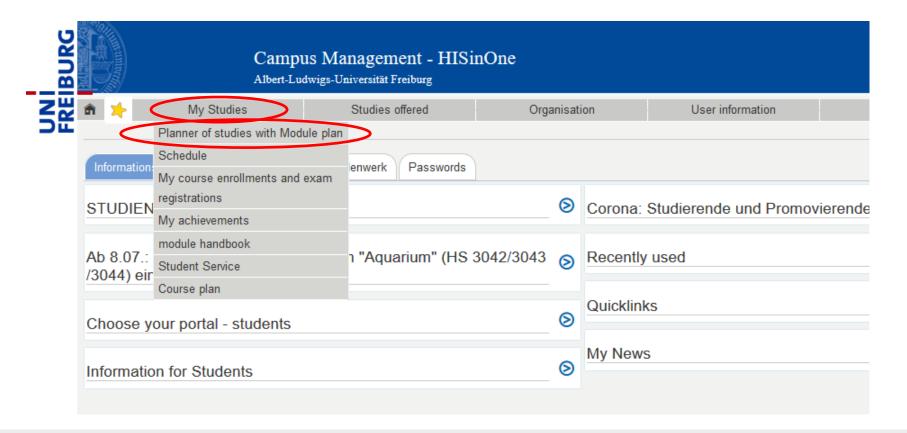
In the $2^{nd} - 4^{th}$ week of the semester, depending on the faculty

Where do I register for the exams?

On <u>HISinOne</u> (or in exceptional cases directly with the lecturer)

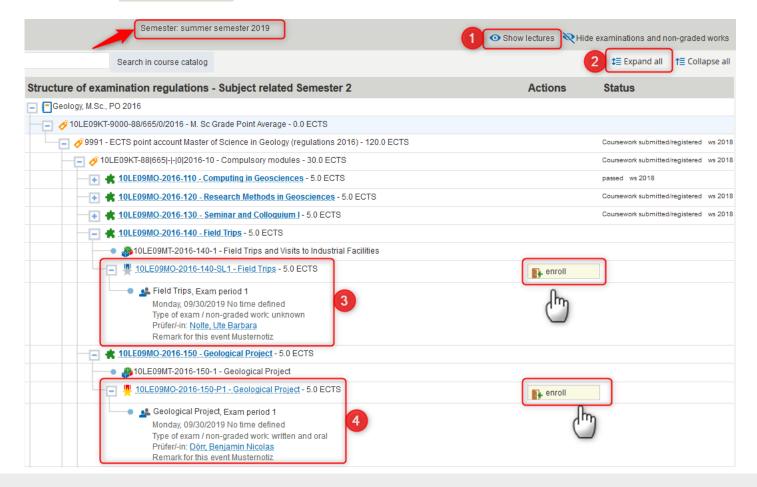


Click on "My Studies", then on "Planner of studies with Module plan"



MANUS: INMANUS: SANIS CONTROL OF SANIS C

- Search for your examination or non-graded work
- Click on ⊪enroll



Outline



- Semester dates and lecture-free days
- Course selection and registration
- Exam registration
- Transcript of Records
- Reregistration and exmatriculation

Market for the state of the sta

BURG

= a summary of your achievements

How and where do I get my Transcript of Records?

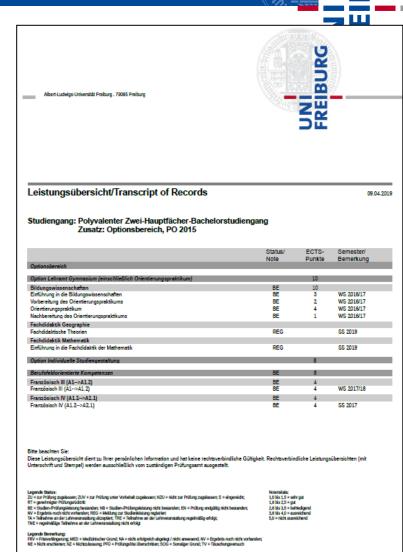
1. on HISinOne (preferred!)

or

collect "Scheine"

or

3. a combination of both





HISinOne (https://campus.uni-freiburg.de)

- Click on, My Studies", then "My achievements"
- At the bottom of the page click on "Leistungsübersicht"
- Print the document
- Get a signature from you program coordinator


ERASMUS → ERASMUS-coordinator of the field of study
Freiburg Global Exchange → International Office
IES, CYF, AYF, Colgate, Umass → program coordinator

Without signature and stamp it is not valid!



Collect "Scheine"


- "Schein" = Certificate of a course accomplished by the student
- Only for exchange students or free movers
- Issued by the lecturer
- Has to be clarified with the lecturer in the first lesson of the course





Collect "Scheine"

- Collect all your "Scheine"
- Then fill out the <u>transcript form</u> from the homepage of the International Office on the computer
- Print the completed form
- Before you leave, please go to your program coordinator/International Office with the form and all "Scheine" to have the transcript officially certified
- It is only valid with signature and stamp!



Outline



- Semester dates and lecture-free days
- Course selection and registration
- Exam registration
- Transcript of Records
- Reregistration and exmatriculation

Reregistration and exmatriculation



Do you want to study at the University of Freiburg for several semesters?



Reregistration

- Reregister on <u>HISinOne</u>
- Pay semester fee
- Period:01.06. 15.08.2021

Exmatriculation

- Fill in the application for exmatriculation
- Submit or send the application to "Studierendensekretariat" in Student Service Center
- Leave your UniCard there

Questions?



Send an email with your question to

global-tutor@io.uni-freiburg.de

We will answer your questions in a **live video conference** on April 9, 2021.

Time and link to the video conference will be published on

<u>http://www.studium.uni-freiburg.de/en/student-services/beginning-students/welcome-days?set_language=en</u>